FUNC MOBILE SHELF

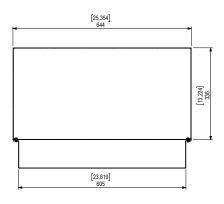


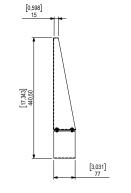
Functional & Stable


Func Mobile Shelf is an excellent place for accessories for your large display. It fits both Func Mobile and Func Mobile Motorized as well as Func Wall/Floor. The flexible design gives the opportunity to adjust the shelf height along the legs of the stand. When used on Func Mobile Motorized the shelf must be mounted after the display and with the motor legs in the lowest position to be sure the display cannot touch the shelf. Preferable mounting is on the back of stand.

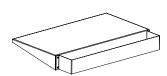
▲ TECHNICAL DRAWING (MM/INCH)

C220006-1A & C220006-4A / FUNC MOBILE SHELF











ABOUT THE **PRODUCT**





▲ GENERAL INFO

FINISH: Black or White MAXIMUM LOAD: 10 kg DIMENSIONS [MM]: 644x336 WARRANTY: 5 years.

IDIMENSION AND WEIGHT

PACKAGE DIMENSION (WXHXD [MM]): 666x100x350 PACKAGE WEIGHT:

2,5 kg

▲ SIMPLE ORDERING

ARTICLE NO .:

C220006-1A Func Mobile Shelf Black C220006-4A Func Mobile Shelf White





Func Mobile Shelf 2018-03-06 We reserve the right to introduce