# FUNC SHORT THROW WALL MANUAL



Board and projector are not included.

## Height adjustable interactivity.

A textbook case when it comes to height adjustment. Pulling the handle up or down causes the interactive board to move almost by itself, due to the perfectly balanced mechanism. The unique height-adjustment system makes this bracket suitable for conferences and schools, where the children can easily reach right to the top of the board. The height adjustment also means that unnecessary stretching is eliminated. It is simple to install due to highly premounted parts.

Choose SMS universal slide to match the projector, alternatively an adapter for projectors with a projector pillar already included. The stand can be adjusted both vertically and horizontally upon installation.

The possibility to fine tune the height of the projector pillar gives you the best possible image. The attachments for the interactive board are universal which means the product can be used with most currently available interactive boards on the market.



#### INFO

Finish: White

Tilt with SMS projector unislide: ± 15° Travel/Stroke: 480 mm

Maximum projector weight: 8 kg

Maximum total weight: 35 kg

**Maximum board height:** 1500 mm minus the vertical projection distance.

Maximum board depth: 90 mm.

**Note:** The maximum weight specifies the load capacity for the motor and stand. User experience may differ, depending on the choice of projector and interactive board. SMS is not responsible for such variation.

Adjustments: Hand powered raising and lowering

Guarantee: 5 years.

#### ABOUT THE **PRODUCT**

- Simple mounting procedure due to premounted parts.
- Available with SMS Short Throw Unislide unislide alternatively an adapter to match projectors with projector pillar already included.
- Hand powered movement enabled by constant spring force.

Func Short Throw Wall Manual 2017-04-13

We reserv

• Universal board holders, fits most interactive boards on the market.



#### ORDERING

#### ART. NO.

FST081010-MN Func Short Throw Wall Manual

A: CHOOSE AN SMS PROJECTOR PILLAR:

FS000450AW-P2 SMS Proj Short Throw 450 mm Aluminum/White

FS000680AW-P2 SMS Proj Short Throw 680 mm Aluminum/White

FS001202AW-P2 SMS Proj Short Throw 1200 mm Aluminum/White FS001450AW-P2 SMS Proj Short Throw 1450 mm

Aluminum/White

FS001600AW-P2 SMS Proj Short Throw 1600 mm Aluminum/White

**B:** IF YOU WANT TO USE SMS PROJECTOR PILLAR, ORDER:

AE022021 SMS Projector Short Throw Unislide White

C: IF YOU WANT TO USE A PROJECTOR THAT INCLUDES THE PROJECTOR PILLAR: Contact SMS for available adapters

### ▲ TECHNICAL DRAWING (MM)

FST081010-MN FUNC SHORT THROW WALL MANUAL

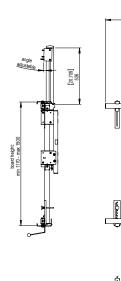
[44,094] 1120 [5,374] 136,5

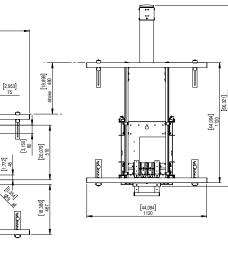
[11.811]

ЪĽ

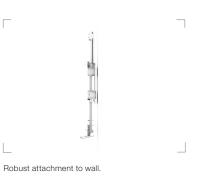
18.894

[2,953] 75 [5,106] 129,7









### **ACCESSORIES**

For a complete list of accessories, see www.smartmediasolutions.se



